

CS 7641 FL

SmartLine element



- Intuitive quick selection via number sequences – Smart Select
- Seamlessly integrates with any SmartLine element
- Elegant design for flush or raised installation
- Eye-catcher with integrated wok
- Powerful booster function

EAN: 4002516276210 / material number: 11323040

Heating type	
Heating type	Induction
Design	
Ceramic surface colour	Black
Flush-fit installation	•
Cooking zone details	
Number of cooking zones	1
Cooking zone	
Position	Centred
Type	Wok burner
Size in mm	Ø 300
Max. rating in W	2500
Max. Booster power rating in W	3000
User convenience	
Operation via sensor controls	Smart Select
Pan and pan size recognition	•
Auto heat-up	•
Keeping warm	•
Cleaning convenience	
Easy to clean ceramic glass	•
Safety	
Safety switch-off	•
System lock	•
Integrated cooling fan	•
Overheating protection	•
Residual heat indicator	•
Technical data	
Dimensions in mm (width)	378
Dimensions in mm (height)	134
Casing height incl. connection box in mm	129
Dimensions in mm (depth)	520
Cutout dimensions in mm (width) with surface-mounted	358
installation Cutout dimensions in mm (depth) with surface-mounted	
installation	500
Internal cutout dimensions in mm (width) with flush	358
installation Internal cutout dimensions in mm (depth) with flush	
installation	500
External cutout dimensions in mm (width) with flush	382
installation External cutout dimensions in mm (depth) with flush	
installation	524
Weight in kg	12
Total rated load in kW	3.0
Voltage in V	220-240
Connection cable length in m	1.5
Standard accessories	
Mains cable	•
Coated wok pan	•

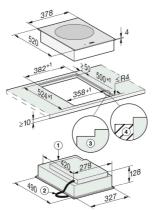
more information: http://www.miele.co.uk/domestic

Miele

CS 7641 FL

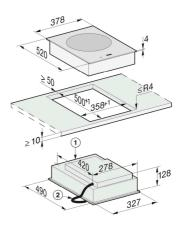
SmartLine element





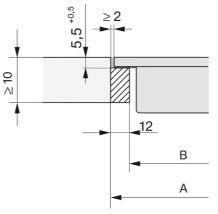
CS 7611 FL, flush (Installation drawing)

- Front
 Mains connection cable, L = 2000 mm
 Stepped cut-out
 Wooden frame 12 mm (supplied loose)



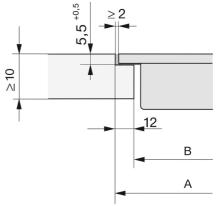
CS 7641 FL, onset (Installation drawing)

- 1) Front 2) Mains connection cable, L = 2000 mm



CS 7000 FL, flush (Installation drawing)

*7+0,5 = CS7641 (Wok)



CS 7000 FL, flush (Installation drawing)

*7+0,5 = CS7641 (Wok)