

Anthem™ One-outlet thermostatic valve control panel K-26345T-9

Features

- Trim plate includes temperature control knob with integrated adjustable high-temperature limit stop and shower outlet on/
- When pressed once, shower outlet turns on and button pops out, becoming a knob for water flow adjustment.
- When pressed back in, water turns off and outlet button aligns with control plate surface; flow setting remains intact.
- High-temperature limit setting for added safety.
- Low-profile design with easy-to-clean water-resistant casing.
- Requires one-port thermostatic valve with integral volume control (sold separately).
- Handles up to 7 gpm (26.5 lpm) flow capacity (rate may vary by installation).

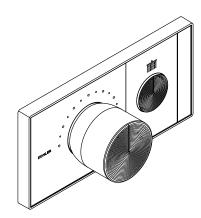
Installation

control

Mounts on finished wall surface.

Required Products/Accessories

For wall-mount installation K-26339T One-port thermostatic valve w/ integral volume



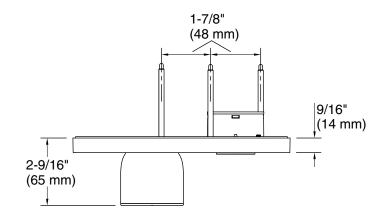
Codes/Standards

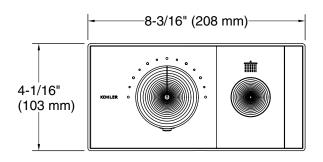
None Applicable

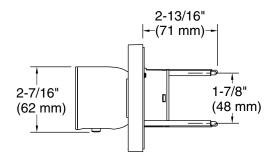
See website for detailed warranty information.











Technical Information

All product dimensions are nominal.

Valve body: Cast brass

Drain included: No

