Add on modules Modbus communication

MFM with high accuracy, configurability and easy integration

Elite 440 is a multi-line three-phase digital panel meter for accurate and reliable measurement of electrical parameters (voltage, current, power, frequency, etc.) for industrial and commercial applications. It has a large multi-line backlit LCD display which enables four parameters to be displayed at the same time. Modbus communication capability allows easy integration with energy monitoring systems. Expansion modules can be fitted for enhanced system integration (pulse inputs/outputs or analogue output and ethernet).



Application

- Commercial and industrial sub-metering and Energy Management System (EMS) applications
- Building management and monitoring systems (BMS)
- High, medium and low-voltage switchgear panels
- Control and relay panels
- Power Control Centre (PCC) panels
- Motor Control Centre (MCC) panels
- Relaying and control outputs
- Plant automation and monitoring system (SCADA/DAS)

Benefits

- Easy interface with external devices through built-in Modbus (RS-485/Ethernet)
- Detachable connectors for easy installation
- Diagnostics assistance on display
- Suitable for star or delta connections and for low or highvoltage applications
- Cost-effective online monitoring
- Field-configurable CT/PT primary and secondary values using push-buttons

Feature

- Large four-line seven-digit display (9.7 H x 5 W mm) with quadrant identification section and bar graph for instantaneous power-level indication
- High accuracy: Class 0.2s, 0.5s, 1.0
- Average THD measurement for voltage, current and power, up to 31st harmonic
- Measurement selection (star or delta/3P4W or 3P3W)
- Modbus communication via RS-485 port/ethernet
- True root-mean squared (RMS) metering
- Calibration LED for accuracy test on site
- Wide and configurable current range 1-2A and 5-10A
- Wide-range auxiliary power supply, suitable for highvoltage or low-voltage installations
- Maximum demand recording
- Midnight snapshot (values) for selected energy registers
- Scroll-lock and 'Favourites Page' display support
- Expansion capability via add on modules for analogue outputs or pulse inputs/outputs and ethernet
- Password protection for setup mode
- Ethernet gateway module for easy integration of multiple meters connected over RS485 network



Elite 440

Features		Models							
	441	442	443	444	445	446	447	448	
P-N voltage	•	٠	٠	٠	٠	•	٠	٠	
Average P-N voltage	٠	•	•	•	٠	•	٠	•	
P-P voltage	٠	٠	٠	٠	٠	•	٠	٠	
Average P-P voltage	•	•	•	•	•	•	٠	٠	
Line current (L1, L2, L3 and average)	٠	٠	٠	٠	٠	•	٠	٠	
Active/reactive current	•	•	٠	٠	•	•	٠	•	
Frequency	•	•	٠	•	٠	•	٠	•	
Power factor		•	٠	•	•	٠	•	•	
Average power factor		٠	٠	٠	٠	٠	٠	٠	
Active power		٠	٠	٠	•	٠	٠	٠	
Total active power		٠	٠	٠	٠	٠	٠	٠	
Reactive power			•	•	•	•	•	•	
Total reactive power			•	•	٠	•	٠	•	
Apparent power			•	•	٠	•	•	•	
Total apparent power			•	•	٠	•	٠	•	
Active total import/export energy					٠	•	•	•	
Reactive import (Q1+Q2)/export (Q3+Q4) energy						•		•	
Reactive (Q1,Q2,Q3,Q4) energy					•		٠		
Apparent import/export energy					٠	•	٠	•	
Active/apparent forwarded energy	•	•	٠	٠					
Reactive lag/lead forwarded energy			٠	٠					
Cumulative MD				•	•	•	٠	•	
Phase angle			٠	٠	٠	•	٠	•	
Power on/off hours			٠	٠	•	•	٠	•	
Load on/off hours		٠	٠	٠	٠	٠	٠	٠	
Feeder interruptions count (when aux is also off)			٠	•	•	٠	•	•	
Min/max values							٠	٠	
THD voltage	•	•	٠	•	٠	٠	•	•	
THD current	٠	•	٠	•	٠	٠	٠	٠	
THD power		•	٠	•	٠	٠	٠	•	
RPM with freq and VUnb and IUnb		٠	٠	•	٠	٠	٠	٠	
Modbus on RS 485	•	•	٠	•	٠	٠	٠	٠	

Note:

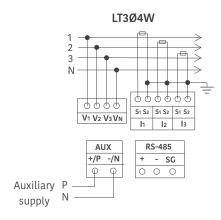
Ethernet (add on) module is available for all Elite 440 models as single meter module or gateway

Additional modules (two pulse input & output or four analogue outputs) can be available in Elite 443 to Elite 448

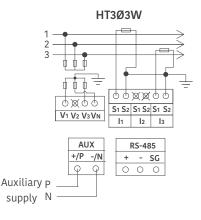
Optional software config view is available for reading and configuration

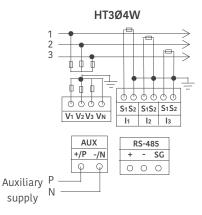


Connection diagram



In case of CT/PT operated meter, ensure that meter is connected on secondary side of instrument transformer.

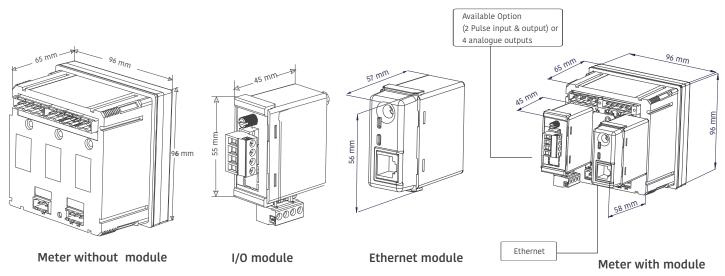




In case of 3Ø3W, VN is replaced by V2 .



Mechanical dimensions





Technical specifications

Electrical	
Connection type	Common product for HT3/HT4/LT4 application
Voltage range:	(27.7)/(400) (445.1) (6.2) there (1) (2) there (2) there (2)
Measurement voltage range	57.7 V (100V) - 240 V (415 V) AC 3 phase 4 wire (3 phase 3 wire)
	Tolerance-30% to +20% of V_n
Aux power supply range	80 - 300 V AC/DC or 24 - 60 V DC (variant)
Current range	Available 1-2A and 5-10 A in single variant (field configurable)
Main frequency Accuracy Class	50/60Hz with ±5%
Burden	0.2s, 0.5s, 1.0 Aux burden: 3.5 VA; 8VA when all modules connected.
Buldeli	Current ckt burden: 1 A - 0.05VA per phase, 5 A - 0.25 VA per phase.
	Voltage ckt burden: 0.15 VA per phase.
Short time over current	20 x I_{max} for 1 sec., 10 x I_{max} for 3 sec., 7 x I_{max} for 10 sec.
	max max max
Compliance Standards*	IEC62052-11, IEC62053-21, IEC62053-23, IEC62053-22, IEC61010, IEC62053-31
Mechanical Dimensions (WXHXD)	96 x 96 x 65 mm (w/o module); 96 x 96 x 110 mm (with module)
	Cut out size 92 x 92 mm
Weight	0.5 kg (approx)
Enclosure	FRPC
Terminals	Combicon connector
Max conductor size	2.5 mm ²
Environmental	ID 54 (fromt foosie), ID00 (at torreingle)
Ingress protection	IP 54 (front fascia); IP20 (at terminals)
Insulation	4 kV RMS 50 Hz, 1 minute
Impulse withstand	6 kV
Temperature	-20 °C to +60 °C (operating)
lumidity	-25 °C to +80 °C (storage) 95% non-condensing
Humidity	95% hon-condensing
Features	
Favourite page	On/Off
CT/VT primary	Configurable in field through keypad
Communication	RS485 Modbus half duplex (default) and data will be available in floating point
Devidente	format (IEEE754)
Baud rate	From 1200-38400 bps (Default 9600 bps)
Load survey	40 days for 6 parameters @ 30 minutes integration period Options for 15 or 60-minute integration period.
Modules	
2 Digital pulse input and output (single module)	Input supports voltage range of 8-40VDC with pulse duration of 5 ms for input 1 and
	40 ms for input 2. Output are normally open type, voltage rating of 230 V AC @ 100
	mA or 48 V DC @ 100 mA with pulse width of 80 ms or 240 ms
Ethernet	10/100base-T for Modbus over TCP/IP communication
4 analogue outputs	Analogue output supports current range of 4-20 mA non-isolated with loop
	impedance
	750 $oldsymbol{\Omega}$, auxiliary supply 20-40V DC @ 100 mA

Australia

sales_australia@securemeters.com www.securemeters.com/au

Europe sales_europe@securemeters.com www.securemeters.com/eu

India, SE Asia, Africa sales_india@securemeters.com www.securemeters.com/in

UK sales_uk@securemeters.com www.securemeters.com/uk

Specifications are subject to change without prior notice