



Savant Shades combine modern architectural aesthetics, performance fabrics and unmatched control interface options to complement any luxury space.

With Savant Shades you never have to compromise on design, no matter what stage your home is in – new construction to retrofit. Both wired and wireless options are available all with the same minimalist look.





SAVANT CONTROL

Use Savant control to open or close shades across multiple rooms, a single room, or even a single shade. Schedule shades to open at a specific time of day or based on sunrise and sunset. Create a morning scene that automatically opens the shades, slowly raises the lights, adjusts temperature to a comfortable level and turns on your favorite morning show.

Controlling natural and artificial lighting in perfect harmony has never been easier.





SHADES ON EVERY INTERFACE

Savant provides multiple options to make your shades easy to control. Simply use your mobile device, a touch screen remote, in-wall keypads and touchscreens, or your voice to set them just the way you want.



Savant has teamed up with industry-leading brands to provide you with hundreds of fabric choices to meet your shading needs.

Choose from a wide variety of standard, deluxe or premier options. Savant also offers quick-ship options on select fabrics.

TRANSLUCENT Offers	gre
Coulisse Berlin Standard Fabric	
Vertilux Amalfi Standard Fabric	

BLACKOUT	Provides total li
Coulisse Berlin I Choice Fabric	

SAVANT FABRICS

eater levels for privacy while still allowing sunlight into the room.

Vertilux Bimini	Vertilux Planet FR
Standard Fabric	Deluxe Fabric
Vertilux Kenya	Vertilux Shantung
Deluxe Fabric	Standard Fabric

light blockage and privacy.

Mermet Avila Twilight Deluxe Fabric (Only available in white, chalk, black, charcoal, and pewter) Vertilux South Beach BO Duplex Deluxe Fabric (Not recommended for exposed, standard roll shades)



SHEER	Diffuses light and pro	0'
	Deco Screen e Fabric	
	t E Screen ke Fabric	
	en with Kool Black er Fabric	
	en Screen Revive er Fabric	
	t M Screen ke Fabric	
	et Vienne ard Fabric	
	net Natte ke Fabric	
	ix 550-5% ke Fabric	
101010	ıx 597-8% ke Fabric	

ides a view even when the shades are closed.		
Vertilux 350-10%	Vertilux Constellation	
Deluxe Fabric	Premier Fabric	
Vertilux 351-1%	Vertilux Designer Collection	
Deluxe Fabric	Premier Fabric	
Vertilux 365 Colorama	Vertilux Ensenada	
Deluxe Fabric	Deluxe Fabric	
Vertilux 403 FR-3%	Vertilux Oda	
Deluxe Fabric	Premier Fabric	
Vertilux 550 Calico	Vertilux 550 Crystal	
Premier Fabric	Deluxe Fabric	
Vertilux Rome	Vertilux 314	
Standard Fabric	Deluxe Fabric	
Vertilux Silk Romance	Vertilux 310 Silken	
Premier Fabric	Deluxe Fabric	
Vertilux Sonata	Vertilux 320-20%	
Premier Fabric	Standard Fabric	
Vertilux Spice	Vertilux 650-3%	
Premier Fabric	Deluxe Fabric	

SAVANT CHOICE FABRICS

In addition to the hundreds of fabric choices, Savant keeps 26 of our most popular fabrics stocked and available for quick shipment.

Savant Choice fabrics can be custom cut to size, finished and shipped in three weeks or less.

TRANSLUCENT Coulisse Berlin Coulisse Berlin Bright White Coulisse Berlin

Black

SHEER

BLACKOUT





Snow White



Coulisse Berlin Blanc

Coulisse Berlin Metal



Coulisse Berlin Moth



Vertilux Planet FR Grey

1%, 3%, 5%, 10% Openness



Mermet E-Screen Charcoal/Cocoa 5% Openness



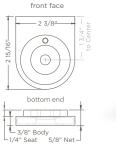
BRACKETS

Savant is proud to offer the designforward, facia free style pioneered by J Geiger Shading. This stylish hardware is designed to be seen. Unsightly wires and screws are concealed within the system, eliminating the need for custom-built valances or unsightly facia.

Both battery powered and wired shades use the same beautiful hardware providing a consistent look for new construction or retrofit projects.



FLOATING/OUTSIDE MOUNT BRACKETS



FLOATING/OUTSIDE MOUNT: IDLER SIDE SHA-B3XX

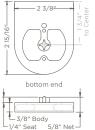
Designed for wall or ceiling mount installations

Compatible with wired motor, battery motor, and manual installation



Silver Aluminum Black Aluminum White Black





Designed for wall or ceiling mount installations


Compatible with wired motor and battery motor installation

front face

FLOATING/OUTSIDE MOUNT: DRIVE SIDE SHA-B4XX



Silver Aluminum Black Aluminum White Black



Silver Aluminum Black Aluminum White Black

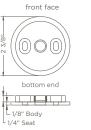


Designed for wall or ceiling mount installations

Compatible with manual installation







INSIDE/JAMB MOUNT: IDLER SIDE SHA-B1XX

Designed for wall or window jamb mount installations

Compatible with wired motor, battery motor, and manual installation

Compatible with wired motor and battery motor installation

Silver Aluminum Black Aluminum White Black

INSIDE/JAMB MOUNT BRACKETS

front face



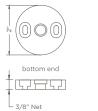
bottom end

L 1/8" Body 1/4" Seat



Designed for wall or window jamb mount installations

front face





INSIDE/JAMB MOUNT MANUAL: DRIVE SIDE SHA-B2MANUALXX

Designed for wall or window jamb mount installations

Compatible with manual installation



Silver Aluminum Black Aluminum White Black



Silver Aluminum Black Aluminum White Black



front face



L 3/8" Net

INSIDE/JAMB MOUNT MINI: IDLER SIDE SHA-BIMINXX

Designed for wall or window jamb mount installations with tight tolerances

Compatible with wired motor and battery motor installation

MINI INSIDE/JAMB MOUNT BRACKETS



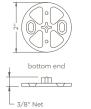


Silver Aluminum Black Aluminum

White

Black

front face





INSIDE/JAMB MOUNT MINI: DRIVE SIDE SHA-B2MINXX

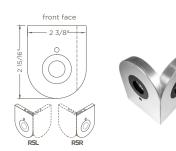
Designed for wall or window jamb mount installations with tight tolerances

Compatible with wired motor and battery motor installation









Designed to couple multiple fabric panels. Hardware included for unified or independent shade operation.

Compatible with wired motor, battery motor and manual installation

Black



Silver Aluminum Black Aluminum White

SPECIALTY BRACKETS

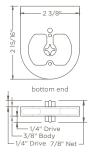
90° ANGLE/CORNER MOUNT SHA-B7XX & SHA-B8XX

Designed as corner solution, reducing the light gap caused by using separate brackets. Brackets are purchased as a configurable pair to accommodate any situation.

Compatible with wired motor, battery motor, and manual installation

Configurable design

front face





DUAL MOTOR MOUNT & WIDE SHADE COUPLER SHA-B6XX & SHA-B5WXX

Designed to couple multiple fabric panels where side-by-side motor installation is required. Pair with the wide version of the shade coupler for spacing consistency.

Compatible with wired motor and battery motor installation

Wide Shade Coupler available

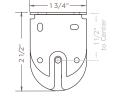


Silver Aluminum Black Aluminum



Silver Aluminum Black Aluminum











White

BASIC BRACKETS

POCKET BRACKET KIT & POCKET SHADE COUPLER SHA-CB34-XX & SHA-CB5-XX

Designed as an affordable and easier installation option for covered locations such as open pockets, fabric valances, fabric panels and drapes.

For instances where you want to couple multiple shades these brackets provide the same features of our exposed shade coupler but for covered locations.

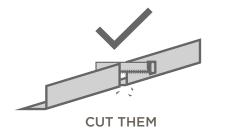
Compatible with wired motor and battery motor installation.

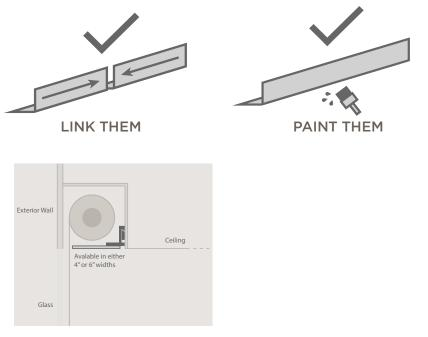


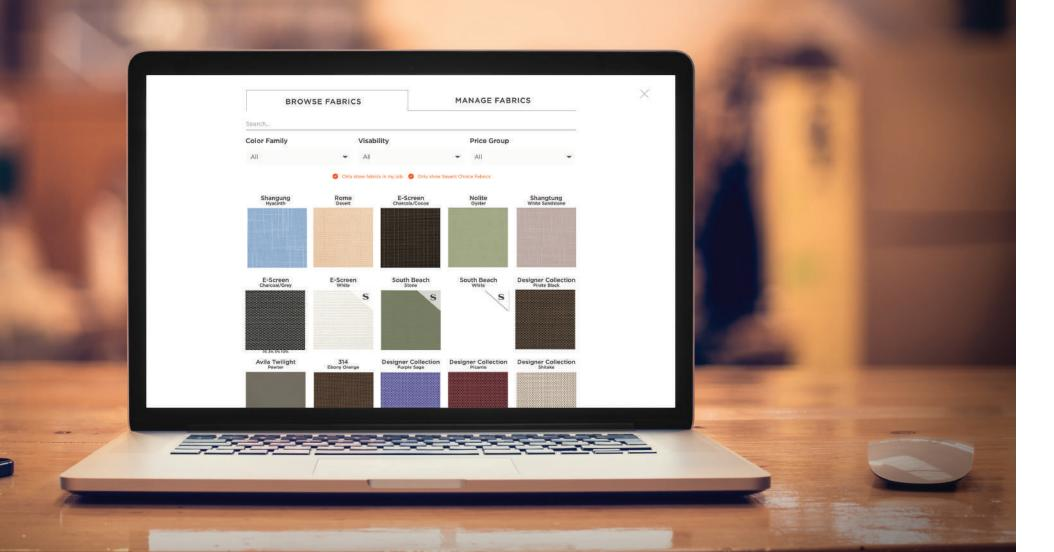
NEGATIVE REVEAL POCKET SYSTEM

Savant's Negative Reveal Pocket System installs into an existing ceiling pocket and allows for a consistent, clean look and stays that way even when joining different types of materials. Corner molds available for a uniform corner look.

Savant's negative reveal pocketing system is available in 4" and 6" widths and includes basic bracket set.







SHADE DESIGN TOOL

STEP ONE:

Log in to Savant Store and the Create a new Project in the Shade Designer. Enter room names and window measurements to get started.

STEP TWO:

Select a fabric option for the entire project or one window at a time. Savant's Fabric Library can be filtered by price, color family, and visibility.

STEP THREE:

Use the Project Summary as both a quoting and ordering tools. Items can be added to a cart individually or by installation phase – order all rough-in material at the same time. The project summary will recommend shared equipment quantities that can be adjusted based on what you already have in stock.



CONTROL & CONFIGURATION WIRED INSTALLATIONS



POWER

Savant's unique, configurable in-wall power supply allows for a clean, professional installation for jobs of any size. Savant's modular power supply easily scales to power from 5 to 15 shades. For added flexibility Savant also offers a single shade power supply.

CONTROL & CONFIGURATION Wired Motor Controllers provide digital two-way communication between wired motors and the Savant System. Savant has fully integrated the controllers and motors into Blueprint making setup a breeze. Use Blueprint to individually set shade motor speed, "wink" motors for identification, set limits, and create groups.



MOTORS

Savant offers J Geiger's exclusive wired, quiet motors to maximize occupant comfort. Motors report shade position to ensure shades stop in alignment every time.





POWER & MOTORS Battery powered motors require no electrical wiring, no external battery pack and no complicated installation. Rechargeable from wall charger similar to your mobile phone.

CONTROL & CONFIGURATION BATTERY INSTALLATIONS



CONTROL & CONFIGURATION

Automate Pulse Controllers provide wireless two-way communication between Automate battery-powered shade motors and Savant's SmartControl RS485 Shade Controllers.



savant.com

© 2020 Savant Systems, LLC. All rights reserved.